Welcome to MRS. OXENFORD'S VIRTUAL OPEN HOUSE



Nothing is impossible, the word itself says "I'm possible!" Audrey Hepburn

Please mute your mic for better quality.

Your desk

Is there anything you need to tell me about your space? Can you find your desk in the picture?



Your cubby

Find your cubby and point to it. Tell your adult 3 things you keep inside your cubby.



Our classroom jobs

We have 6 class jobs that we take turns doing each day. Tell your grown-up what our jobs are. Have you had a job yet?



- Line Leader
- Flag Salute
- Calendar
- Water Plant
- Door Holder
- Recycler

Rainbow Words.

These are our rainbow sight words. We have started learning the red words in class and will be sending home more information about the rainbow words this week. How many words do you know?

the and a to in

the	of	and		
in	is	you		+0
was	for	on	that are	he
i+	his	they	T	as
at	be	this	have	with from
or	one	had	by	not
what	all	were	when	
can	said	there	use	your
an	each	which	she	words do
how	their	if	will	other
about	out	many	then	them
these	so	some	her	but
		some	ilei	Bar

he is of that you


<u>The Writer's Block</u> I love seeing your fabulous writing!




ABC poems Every week we learn a new poem for the letter of the week.

Quick Letter Capital letter H, Small letter h, <u>H</u> says h. 3 horses in a house. H, h, h.

Can you say the H and K poems for your grown up? Don't forget to use your sign language!






I will be displaying student artwork on our window for you to see. Please come by anytime to check it out!

Right now we have our fall leaves and our pumpkin life cycle art displayed.

Can you tell your grown-up the stages of the pumpkin life cycle?



Mask Break Area



Tell your grown-up what you do when you take a mask break.

- Take mask off
- Turn timer over
- Practice signing letters
- Practice writing letters
- Spin on seat
- Look at Kelso wheel
- Look outside

Bulletin Board Inside



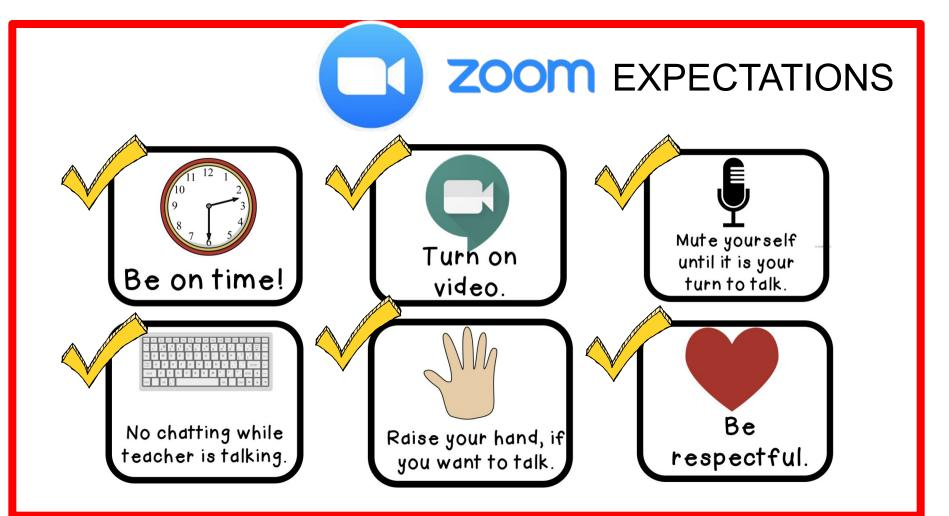
I will display art work outside our class for children to see when they use the restroom.

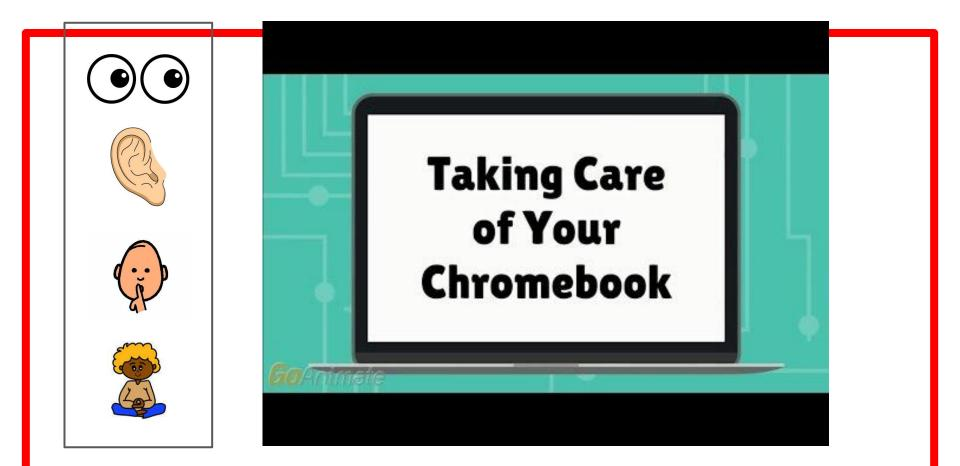


<u>Chromebooks</u>

We now have a chromebook for every Kindergartner and we will be learning how to use them for 2-3 weeks in the classroom before taking them home.

Students will learn how to log in to the Chromebook, Zoom, Bitmoji classroom, and IXL before taking them home.

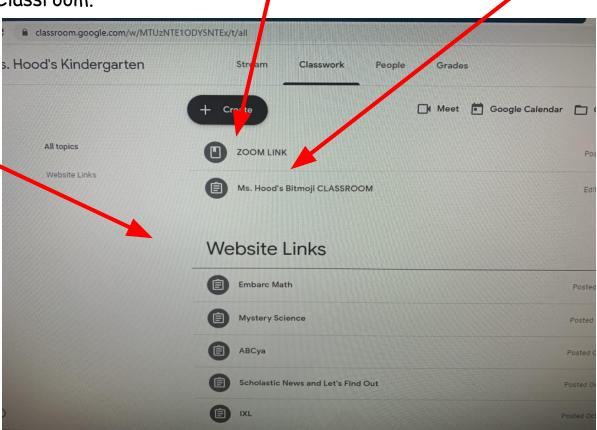






Under the Classwork tab you will find our Classroom Zoom Link and the link for Mrs. Oxenford's Bitmoji Classroom.

Under the Classwork tab you will find all of the Website Links that we will be using this year. These can also be found in Mrs. Oxenford's Bitmoji Classroom.





Kindergarten CDL Schedule

8:00-10:00 Limited In Person Instruction (A/B Days) 10:00-11:15 Travel time, Applied Learning 11:15-12:00 Zoom (live learning) Reading 12:00-12:45 Lunch Break 12:45-1:30 Zoom (live learning) Math 1:45-3:00 Asynchronous Learning (Science, SS, Art, etc.) Teacher office hours

P. E. Video Explanation by Mrs. Herbert

https://video.link/w/OwWsb

Any questions?

You may type your questions in the chat box or unmute yourself and ask it now.

